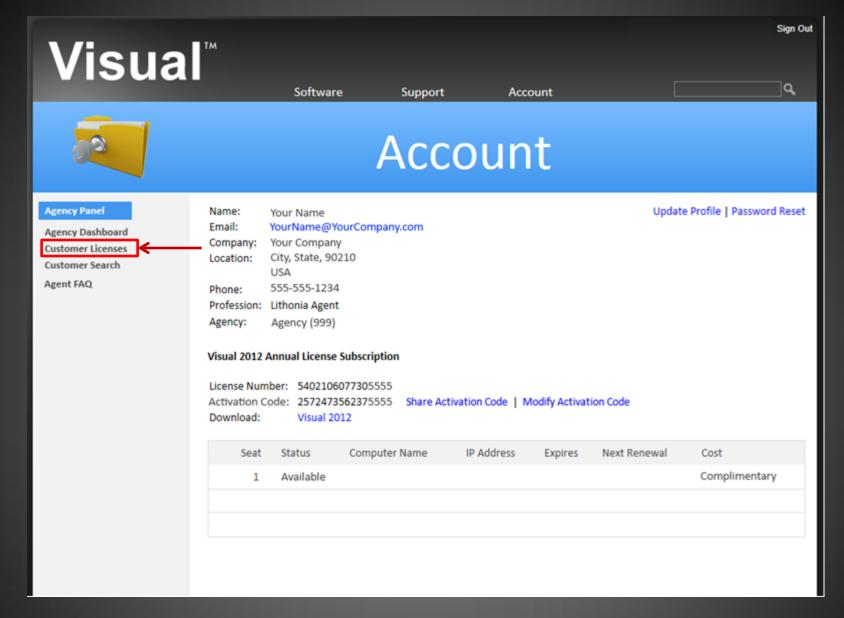




Complimentary License OR Discount Code

Visual [™]								
		Software	Support	Account		a		
2			Sign	ln				
Sign in to Your Visual Account								
	Sign in to four visual Account							
	Customers enter your email and password. Agents and ABL Employees enter your Agile username and password.							
	Email or Username: Your.Email@YourCompany.com							
	Password:	•••••						
	Sign In							
	Need help with your account: Sign up for a free customer account Forgot Password? How to sign in as an Agent or ABL Employee							
Visual	Resources		Training		Customer Service			
Purchase	Design Guide	s	Training Se		support @ visual-3d.com			
Download	BIM Models		Documenta	ition	Contact Us			
Newsletters **CuityBrands.	ABL Photome	trics	Videos		About Us			

Step #1: On the Visual website at www.visual-3D.com, click the Account link on the menu, then login to your Visual account with you Agile login.



Step #2: After you login you will be presented with your account summary. Click on the Customer License link

Q



Software

Support

Account



Customer Licenses

Agency Panel

Agency Dashboard Customer Licenses Customer Search Agent FAO As an agent, you can send customers complimentary licenses of Visual from this page. Learn More

New in Visual 2012

We have two new ways to get Visual in the hands of your customers. Both provide access to the latest Acuity Brands products, and access to product selection statistics from your customers.

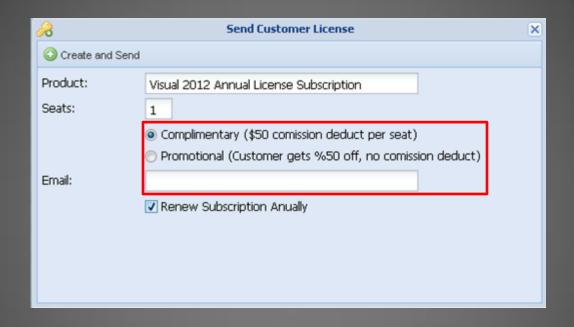
Complimentary License: Agent pays 50% of the cost. Agents can optionally auto-renew this license annually.

<u>Promotional Code</u>: Give a customer a one-time 50% discount on a license for Visual. No commission deduct is required

from the agent. The agent is responsible for renewing any discounted license subscriptions.

Send Customer License or Promo Code

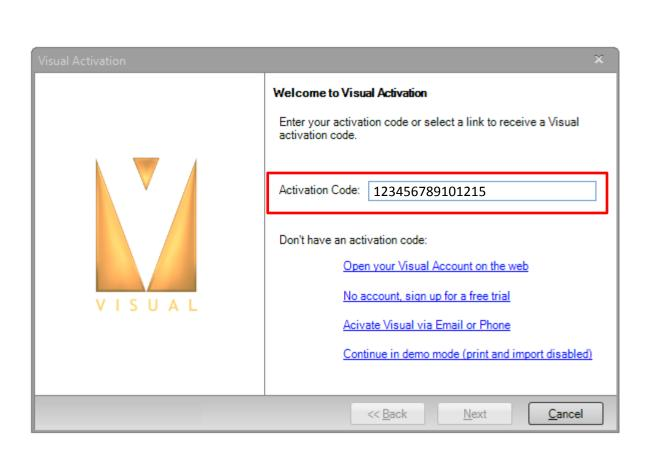
Complimentary Licenses									
R	Name	City	State	Expires	Status				
Promotional Codes									
28	Name	City	State	Status					
No results found.									



Step #4: Select either Complimentary or Promotional

Step #5: Enter the customer email address

Step #6: Click the Create and Send



Customer will receive an email with the Activation Code. When the customer starts Visual 2012 they will be prompted to enter the Activation Code.





For additional questions please contact the Visual Support Center (support@visual-3d.com)